






UNIFIER & P6

HOW INTEGRATION OF BOTH SYSTEMS CAN IMPROVE YOUR ORGANIZATION

Kevin Hicks, PMC SCRUM December 19, 2018



www.drmcnatty.com

Thank you for joining today's webinar

- Mute all call in phones are automatically muted in order to preserve the quality of the audio for all attendees.
- Questions during the session, questions can be submitted through the Questions Box on the right side of the screen. We will try to address your questions at the end of the presentation, time permitting.
- Follow up all registrants will receive an Excel file listing all questions and responses along with a link to the recorded webinar.



Safe Harbor

- The statements made in this technical presentation are based on our current knowledge of the tools.
- Our statements should not be construed to be an official "Vendor perspective", but are intended to be the sharing of technical and user knowledge gained as we explore new paths and technologies, usually in advance of our clients.
- You need to make your own judgments as to the application of our shared ideas in your own, unique environment.



Products and Services

- Project Controls System Implementation
- Cloud Based, Global Managed Hosting Services
- Software Training Services
- Integration, Analytics, Dashboards, Risk and Rolebased User Access Tools
- Program and Project System Support Services and Partnering
- Mentored and Supported SB/DVBE Project Staffing
 Resources



Tool Matrix

Business Process	ORACLE PRIMAVERA	PRISM	Deltek. ACUMEN	ORACLE" + aconex	ProjectStatus
Portfolio Management	P6, Unifier			Aconex	View
Planning & Budgeting	Unifier	G2		Aconex	Collaborate
Estimating		Estimating		Aconex	
CPM Scheduling	P6	Scheduling	Fuse		Status
Cost Management & Reporting	P6, Unifier	G2	Fuse	Aconex	Collaborate
Document Management	Unifier	Prism Docs		Aconex	
Change Management	Unifier	G2		Aconex	
Engineering Forms	Unifier	G2		Aconex	
BIM/Schedule Integration				Aconex	
Risk Analysis	P6 Risk		Risk		Collaborate
Risk Management & Mitigation	P6		Risk	Aconex	Collaborate
Role Based Cloud Dashboard	Dashboard	Dashboard		Aconex	View
Earned Value	P6	Earned Value		Aconex	
Claims Support & Analysis	P6		Fuse	Aconex	
Facility Management/Work Orders	Unifier			Aconex	
Mobile online/offline support	Mobile			Aconex	Browser
Integration with Finance/ERP	Gateway	Integrator		Aconex	Gateway

DRMcNatty supports these project controls tools as an authorized partner, trainer and implementer as well as providing trained and supported project staffing resources.



Abstract

There are many reasons and benefits to integrating P6 and Unifier together. You are able to utilize the best of both systems. P6 dates can be captured within Unifier. With P6 Pro and P6 EPPM you are able to relate an activity to the CBS (WBS) code in Unifier. You can then set up to have your Unifier Cost Sheet and Cashflow be driven by a P6 schedule. In doing this you will have the ability to continually update and report on this data using it to make actionable informed decisions. With your time phased data your Organization can expect to generate progress snapshots and forecast reports that hold the complete picture. In this webinar we will be looking at this integration and discussing some of these benefits.



Agenda

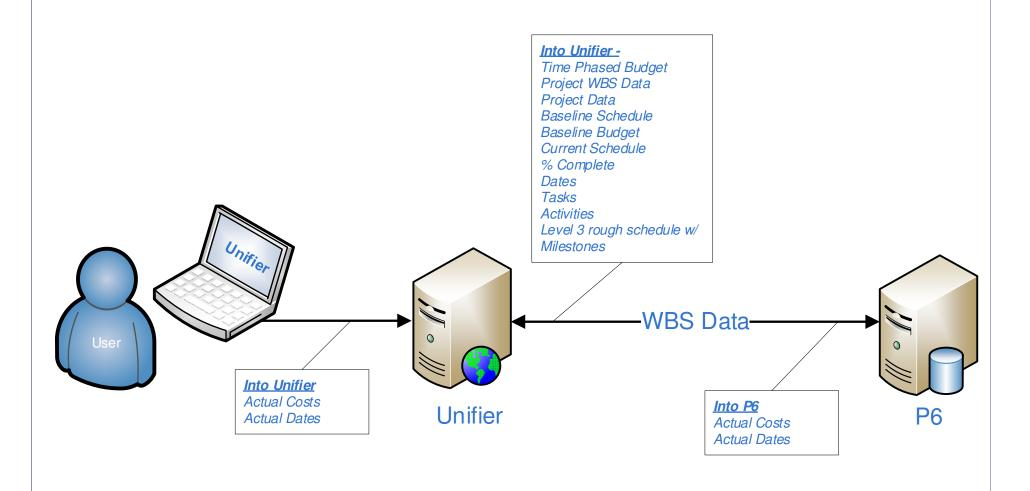
- Overview of Unifier
- Construction Projects, EPC, EPCM, CIP, in P6 & Primavera Unifier

Topics:

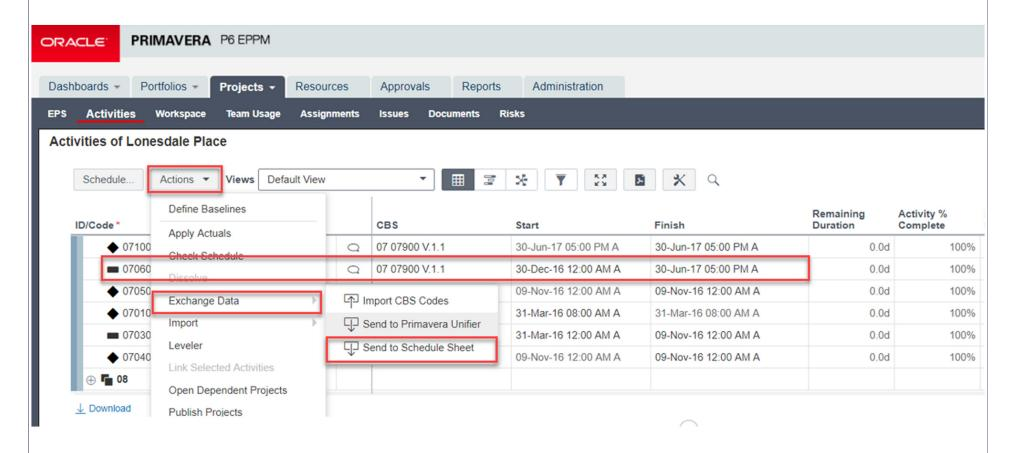
- Unifier & P6 Schedule Sheet
- Demo
- Activity Sheet
- Gateway Unifier & P6
- Demo
- P6 Summary Sheet
- Unifier Cost Sheet
- Cash Flow Curve
- Follow-ups
- Question and Comments



Unifier and P6

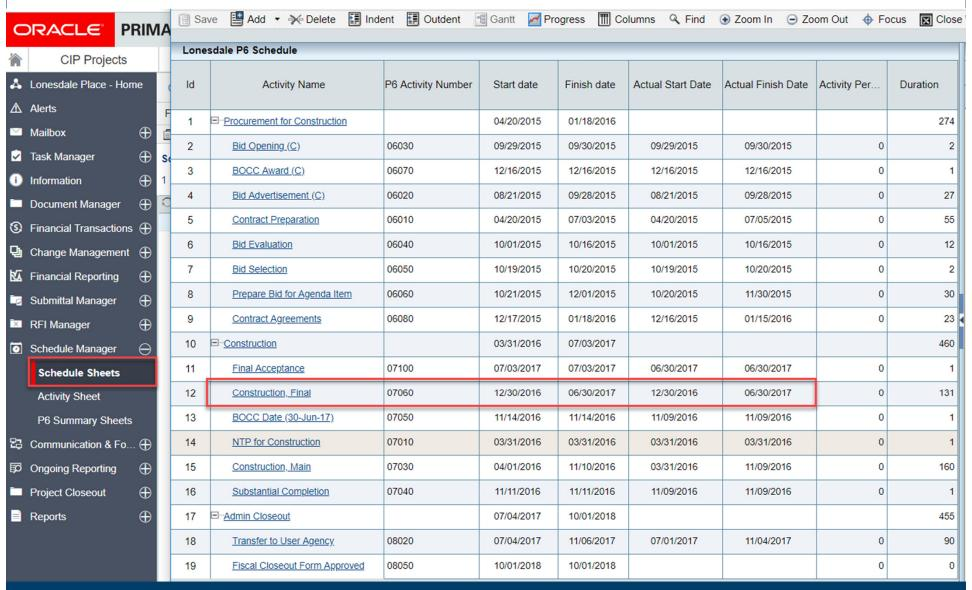


P6 to Unifier



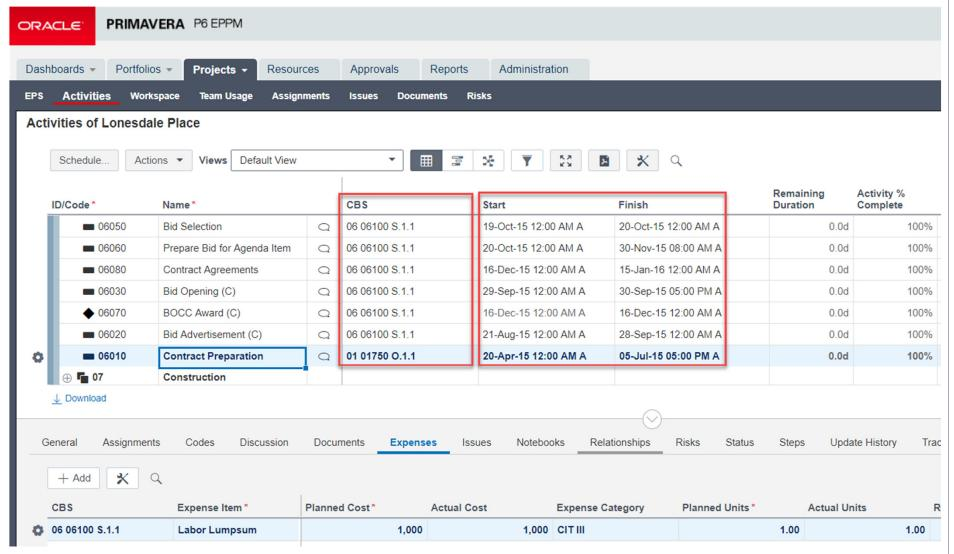


Unifier Schedule Sheet From P6





P6 & Unifier CBS(WBS)

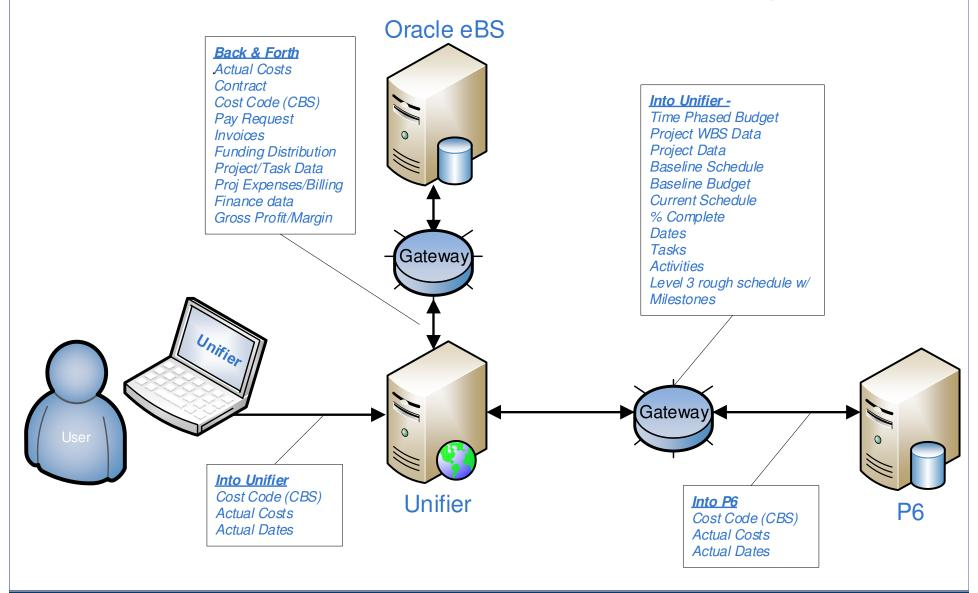




System Demo

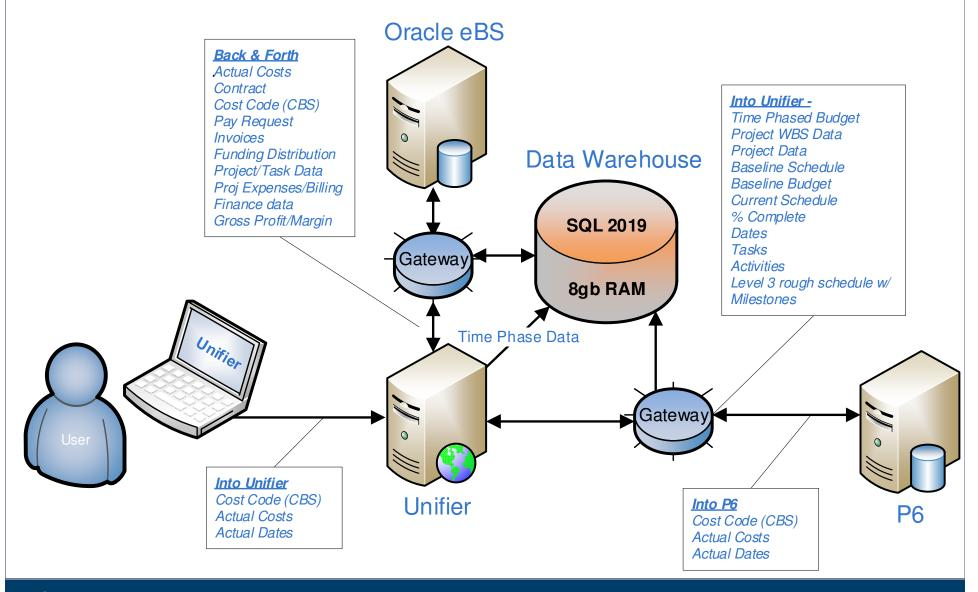
- Gateway Unifier & P6
- Demo
- P6 Summary Sheet
- Unifier Cost Sheet
- Cash Flow Curve
- Follow-ups
- Question and Comments



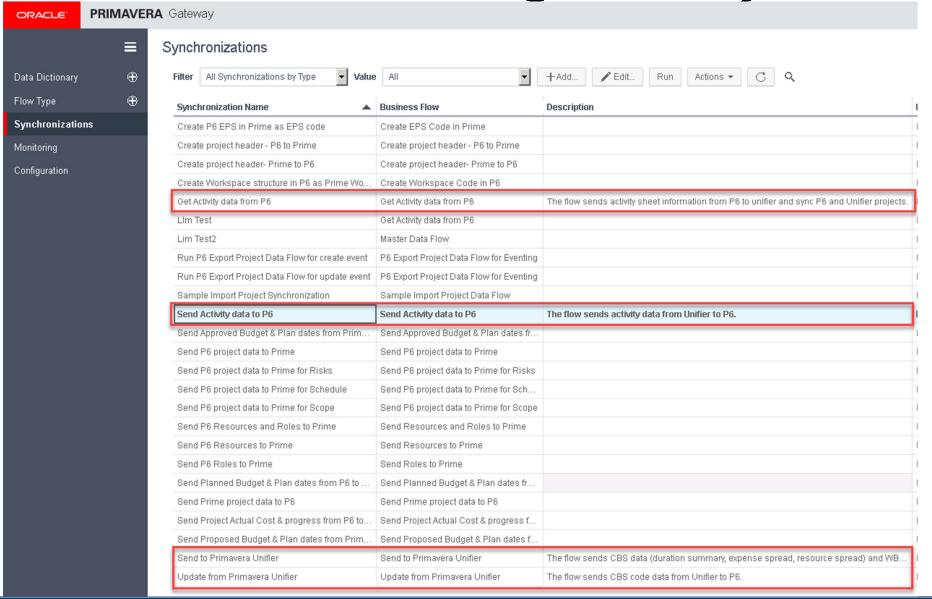




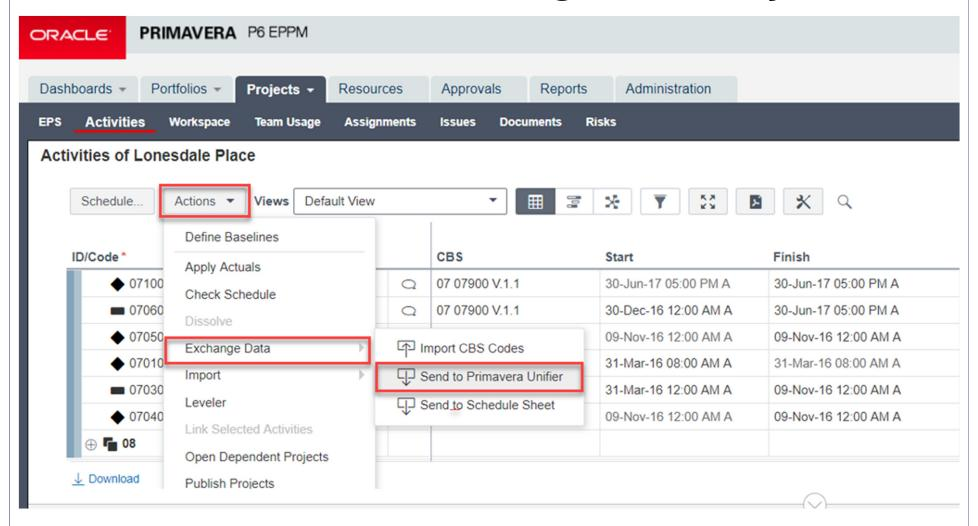
Data Storage For Analytics



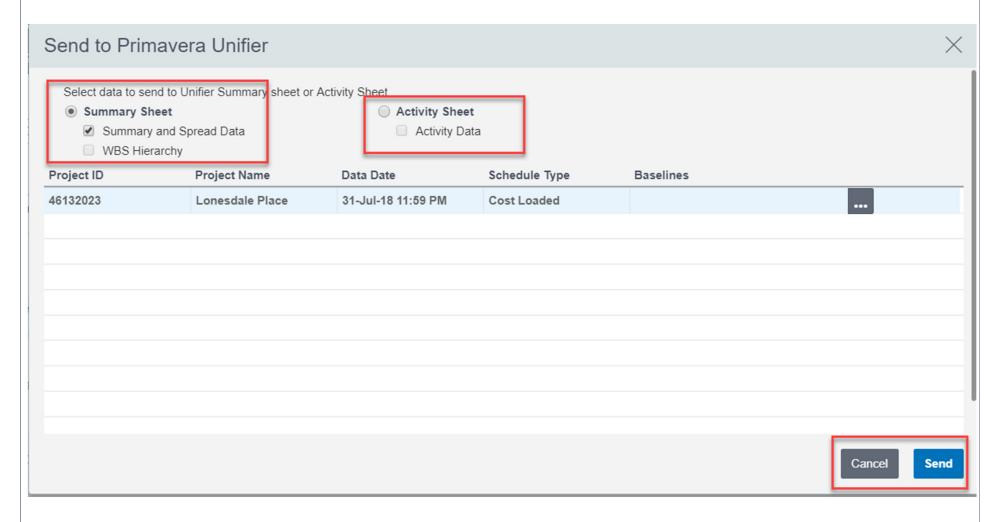














P6 Activity Data

	File Edit View								
	PRICLE' PRI	Columns Find:		Close Window					
渝	CIP Projects	Lonesdale Place		ı					
\mathbf{A}	Alerts	Activity ID	Activity Name	Activity Status	Activity Type	Actual Duration	Actual Finish	Actual Start	
	Mailbox	03010	NTP for Design (DRMP)	Completed	Start Milestone	0.00	10/15/2013	10/15/2013	
	Task Manager	03040	60% Design	Completed	Task Dependent	960.00	01/28/2014	10/01/2013	
0	Information \oplus	03050	60% Design Review	Completed	Task Dependent	152.00	02/18/2014	01/31/2014	
Ľ	Document Manager	03060	90% Design	Completed	Task Dependent	240.00	03/14/2014	02/13/2014	
1000	Financial Transacti	03070	90% Design Review	Completed	Task Dependent	120.00	03/29/2014	03/15/2014	
0	•	03080	Final Design	Completed	Task Dependent	1,056.00	08/08/2014	03/30/2014	
_	Change Managem	03090	Final Design Review	Completed	Task Dependent	1,422.00	02/01/2015	08/08/2014	
R.A.	Financial Reporting \ominus	06010	Contract Preparation	Completed	Task Dependent	616.00	07/05/2015	04/20/2015	
	Cash Flow	06020	Bid Advertisement (C)	Completed	Task Dependent	304.00	09/28/2015	08/21/2015	
	Cost Sheet	06030	Bid Opening (C)	Completed	Task Dependent	16.00	09/30/2015	09/29/2015	
	Submittal Manager 🕀	06040	Bid Evaluation	Completed	Task Dependent	128.00	10/16/2015	10/01/2015	
×	RFI Manager \oplus	06050	Bid Selection	Completed	Task Dependent	8.00	10/20/2015	10/19/2015	
0	Schedule Manager $\ \ominus$	06060	Prepare Bid for Agenda	Completed	Task Dependent	328.00	11/30/2015	10/20/2015	
	Schedule Sheets	06070	BOCC Award (C)	Completed	Finish Milestone	0.00	12/16/2015	12/16/2015	
	Activity Sheet	06080	Contract Agreements	Completed	Task Dependent	296.00	01/20/2016	12/14/2015	
	P6 Summary Sheets	07010	NTP for Construction	Completed	Start Milestone	0.00	03/31/2016	03/31/2016	
23	Communication &	07030	Construction, Main	Completed	Task Dependent	1,784.00	11/09/2016	03/31/2016	
	Ongoing Reporting	07040	Substantial Completion	Completed	Finish Milestone	0.00	11/09/2016	11/09/2016	
		07050	BOCC Date (30-Jun-17)	Completed	Finish Milestone	0.00	11/09/2016	11/09/2016	
	-	07060	Construction, Final	Completed	Task Dependent	1,464.00	06/30/2017	12/30/2016	
	Reports \oplus	07100	Final Acceptance	Completed	Finish Milestone	0.00	06/30/2017	06/30/2017	
	\oplus \in	08020	Transfer to User Agency	Completed	Task Dependent	1,112.00	11/22/2017	07/06/2017	



P6 Summary Data

	CRACLE PRIM Columns Find:							
	CIP Projects	5	Lonesdale Place				l	
Δ	Alerts		Cost Code	Cost Item	Role/Expense Name	Role Type	Planned Cost	Actual Cost
	Mailbox	⊕	01 01300 D.1.1	Administration Require	CIT III	Expense	\$18,600.00	\$18,600.00
	Task Manager	⊕	01 01750 O.1.1	Execution Requirement	CIT III	Expense	\$1,000.00	\$1,000.00
0	Information	\oplus	03 03300 S.1.1	Cast-in-Place Concrete	CIT III	Expense	\$2,000.00	\$2,000.00
	Document Manager	⊕	03 03400 V.1.1	Precast Concrete	CIT III	Expense	\$344,717.00	\$335,032.00
(3)	Financial Transacti	⊕	06 06400 S.1.1	Architectural Woodwork	CIT III	Expense	\$3,000.00	\$3,000.00
Q	Change Managem	⊕	16 16700 S.1.1	Communications	CIT III	Expense	\$4,400.00	\$4,400.00
权	Financial Reporting	Θ	CONTINGENCY.1.1	Misc. Cost - to be deter	CIT III	Expense	\$3,000.00	\$3,000.00
	Cash Flow		OVERHEAD.1.1	Overhead	CIT III	Expense	\$1,700.00	\$1,700.00
	Cost Sheet							
I ig	Submittal Manager	⊕						
	RFI Manager	⊕						
	Schedule Manager	Θ						
	Schedule Sheets							
	Activity Sheet							
	P6 Summary She							
23	Communication &							
	Ongoing Reporting							
		⊕						
_	Project Closeout	⊕						
	Reports	⊕						



Re-Cap

- P6 Dates Linked to Unifier Schedule Sheet
- P6 Activities Related to (CBS) WBS Activity Sheet
- P6 Summary Sheet (summarized cost in Unifier from P6)
- Unifier Cost Sheet & Summary Sheet options for Cash Flow Curve
- Time Phasing Your Project Data / Data Warehouse



Follow-ups

- Audience/ Assignment to do…
 - ☐ This can be a Real World Example:
 - Cause: This can be something that is happening in your project or organization over & over, i.e. data quality issue, schedule/cost mismatch, visibility issue, data not being captured, etc.
 - Problem: What is the major problem/pain this is causing? describe the critical issue/pain point for your company/organization i.e. cost re-work, missing data, bad reporting, compliance fines, etc.
 - Desired Solution: What innovative solution would benefit your organization? and allow you to fix this issue/problem? What would you like to have the capability to do / to see / to create?
 - DRMcNatty will follow up with some of your solution's needs in our next Installment of Webinar Series and work with you personally behind the scenes to address your desired solution



Questions & Comments

- All questions are gathered into a master sheet, answered and distributed to all registrants as well as posted on our website.
- Answers are based on our own experiences using the various software products covered in this webinar.

Thank you for participating

Contact - contact@drmcnatty.com



Upcoming Events



January 20 - 23, 2019 Sheraton San Diego, CA







DRMcNatty Monthly e-newsletter



Keeping you in the loop on the latest news, events and upcoming webinars.

Sign up for our newsletter on our website

www.drmcnatty.com/news

